Surface Mount Low Barrier Schottky Diode

Features

- Low IR (<100nA @ 1V, <500nA @ 3V)
- Designed for High Volume, Low Cost Detector and Mixer Applications
- High Detector Sensitivity: -55 dBm TSS
- Low Capacitance: 0.30 pF
- Low 1/F Noise
- Single, Series Pair, and Unconnected Pair Configurations
- Lead Free (RoHS Compliant) Equivalents Available With 260 Deg. C Reflow Capability
- Tape and Reel

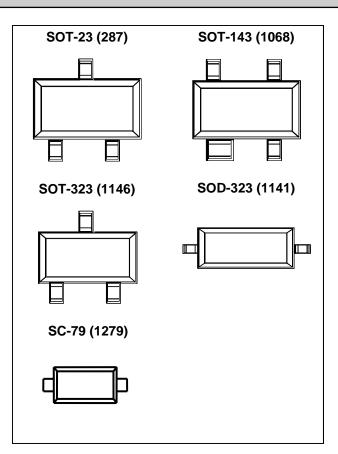
Description and Applications

The MA4E2054 series are low barrier n-type silicon Schottky diodes assembled in low cost surface mount plastic packages. They are designed for use as high performance mixer and detector diodes.

These parts are offered with Sn/Pb plating, as well as with 100 % matte Sn plating on the RoHS compliant part numbers.

The MA4E20541 -1141T (SOD-323), MA4E20541 -1279 (SC-79) and the MA4E2054A and MA4E2054C (available in both the SOT-23 and SOT-323 packages) are single element Schottky diodes characterized for use as single ended mixers and detectors. The MA4E2054B and MA4E2054D (available in both the SOT-23 and SOT-323 packages) incorporate two Schottky chips in series pair configurations. The MA4E2054E-1068T consists of two Schottky chips in the SOT-143 package in an unconnected pair configuration. These diodes are useful for balanced mixer and detector voltage doubler circuits. Applications for the MA4E2054 series include VSAT and DBS mixers. The small diode package size and low cost make them attractive for use in RF tag applications for identification and toll collection.

The part number consists of the base chip (MA4E2054), followed by the wiring configuration (A, B, C, D, E, omit for SOD-323), the package style (287, 1068, 1141, 1146) and a "T" for tape and reel.



PRELIMINARY: Data Sheets contain information regarding a product M/A-COM Technology Solutions has under development. Performance is based on engineering tests. Specifications are typical. Mechanical outline has been fixed. Engineering samples and/or test data may be available. Commitment to produce in volume is not guaranteed. North America Tel: 800.366.2266
 Europe Tel: +353.21.244.6400
 India Tel: +91.80.4155721
 Visit www.macomtech.com for additional data sheets and product information.

M/A-COM Technology Solutions Inc. and its affiliates reserve the right to make changes to the product(s) or information contained herein without notice.



M/A-COM Products Rev. V8

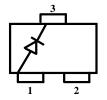
ADVANCED: Data Sheets contain information regarding a product M/A-COM Technology Solutions is considering for development. Performance is based on target specifications, simulated results, and/or prototype measurements. Commitment to develop is not guaranteed. PRELIMINARY: Data Sheets contain information regarding a product M/A-COM Technology

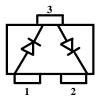
Surface Mount Low Barrier Schottky Diode



M/A-COM Products Rev. V8

Configurations (Topviews)



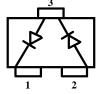


SERIES PAIR

MA4E2054B-287T

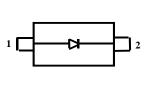
MA4E2054B-1146T

SINGLE MA4E2054A-287T MA4E2054A-1146T



SINGLE MA4E2054C-287T MA4E2054C-1146T

SERIES PAIR MA4E2054D-287T MA4E2054D-1146T





Single MA4E20541-1141T MA4E20541-1279T

Unconnected Pair MA4E2054E-1068T

Spice Model Parameters

IS = 3 x 10- ⁸ A	M = 0.50
RS = 11Ω	EG = 0.69 eV
N = 1.05	BV = 5.0 V
TT = 0 S	IBV = 1 x 10 - ⁵ A
Cj(0) = 0.13 x 10 - ¹² pF	
Cpar = 0.14 x 10 - ¹² pF	
VJ = 0.40 V	

Standard Part Numbers and RoHS Equivalents

Standard Part Number	RoHS Compliant Part Number	Package Style
MA4E2054A-287T	MA4E2054A1-287T	SOT-23
MA4E2054A-1146T	MA4E2054A1-1146T	SOT-323
MA4E2054B-287T	MA4E2054B1-287T	SOT-23
MA4E2054B-1146T	MA4E2054B1-1146T	SOT-323
MA4E2054C-287T	MA4E2054C1-287T	SOT-23
MA4E2054C-1146T	MADS-002054-1146CT	SOT-323
MA4E2054D-287T	MA4E2054D1-287T	SOT-23
MA4E2054D-1146T	MADS-002054-1146DT	SOT-323
N/A	MA4E20541-1141T	SOD-323
MA4E2054E-1068T	MA4E2054E1-1068T	SOT-143
N/A	MA4E20541-1279T	SC-79

2

ADVANCED: Data Sheets contain information regarding a product M/A-COM Technology Solutions is considering for development. Performance is based on target specifications, simulated results, and/or prototype measurements. Commitment to develop is not guaranteed. PRELIMINARY: Data Sheets contain information regarding a product M/A-COM Technology

PRELIMINARY: Data Sheets contain information regarding a product WA-COM Technology Solutions has under development. Performance is based on engineering tests. Specifications are typical. Mechanical outline has been fixed. Engineering samples and/or test data may be available. Commitment to produce in volume is not guaranteed.

Surface Mount Low Barrier Schottky Diode



M/A-COM Products Rev. V8

Parameter	Unit	Maximum Ratings
Operating Temperature	°C	-65 to +125
Storage Temperature	°C	-65 to +125
Incident RF Power (CW)	mW	75*
Reverse Voltage @ 25 °C	V	3
Forward Current	mA	20
Soldering Temperature (Standard Part #)	°C	+235 for 5 sec.
Soldering Temperature (Lead Free Part #)	°C	+260 for 5 sec.
Electrostatic Discharge (ESD) Classification ²	-	Class 0

1. At 125 °C case temperature. Derate linearly to zero watts at 125 °C case temperature.

2. Human Body Model

Electrical Specifications @ +25 °C

Parameter	Condition	Symbol	Specification
Breakdown Voltage	I _R = 10 μA	V _B	3.0 V min.
Reverse Leakage Current	V _R = 1 V	I _R	100 nA max.
Reverse Leakage Current	V _R = 3 V	I _R	500 nA max.
Total Capacitance	V _R = 0 V f = 1 MHz	Ст	0.30 pF max.
Dynamic Resistance ³	I _F = 10 mA	R _D	17 Ohms max.
Forward Voltage	I _F = 1 mA	V _F	250 mV min. 350 mV min.
Forward Voltage Difference ²	I _F = 1 mA	V _F	20 mV max.

2. Applies to MA4E2054B, MA4E2054D and MA4E2054E configurations. 2. Applies to MA4E2007D, 3. $R_D = R_S + R_J$ where $R_J = \frac{26}{I_F}$ (in mA)

Typical RF Performance @ +25 °C in Chip Form, Mounted on a Microstrip Fixture

Parameter	Conditions	Typical Value
Mixer Noise Figure ⁴	f = 9.375 GHz	5.7 dB (SSB)
IF Impedance	I _F = 30 MHz	200 ohms
Tangential Signal Sensitivity ⁵	I _F = 20 mA BW = 2 MHz	-55 dBm
Detector Output, Voltage at -30 dBm ⁵	$R_L = 100K \text{ Ohms}$ $I_F = 20 \ \mu\text{A}$	20 mV
Detector Output, Voltage at -30 dBm ⁵	R _L = 1M Ohm	20 mV

4. Fixture tuned to 9.375 GHz.

5. Fixture tuned to 2.5 GHz. See figures on page 3 for untuned fixture performance.

ADVANCED: Data Sheets contain information regarding a product M/A-COM Technology Solutions is considering for development. Performance is based on target specifications, simulated results, and/or prototype measurements. Commitment to develop is not guaranteed. **PRELIMINARY:** Data Sheets contain information regarding a product M/A-COM Technology

• North America Tel: 800.366.2266 • Europe Tel: +353.21.244.6400 • India Tel: +91.80.4155721 • China Tel: +86.21.2407.1588 Visit www.macomtech.com for additional data sheets and product information.

Solutions has under development. Performance is based on engineering tests. Specifications are typical. Mechanical outline has been fixed. Engineering samples and/or test data may be available. Commitment to produce in volume is not guaranteed.

³

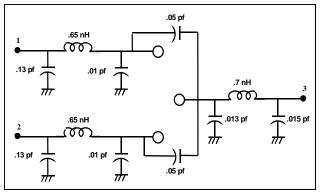
Surface Mount Low Barrier Schottky Diode

M/A-COM Products Rev. V8

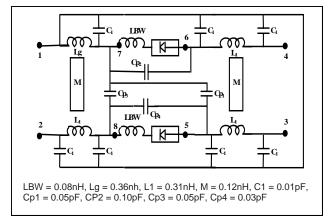
Technology Solutions

Circuit Models

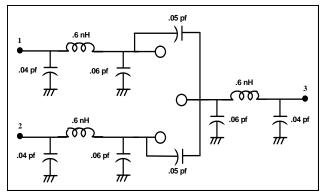
SOT-23



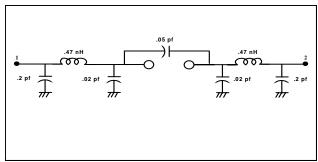
SOT-143



SOT-323



SOD-323



ADVANCED: Data Sheets contain information regarding a product M/A-COM Technology Solutions is considering for development. Performance is based on target specifications, simulated results, and/or prototype measurements. Commitment to develop is not guaranteed. **PRELIMINARY**: Data Sheets contain information regarding a product M/A-COM Technology Solutions has under development. Performance is based on engineering tests. Specifications are North America Tel: 800.366.2266
 Europe Tel: +353.21.244.6400
 India Tel: +91.80.4155721
 Visit www.macomtech.com for additional data sheets and product information.

PRELIMINARY: Data Sheets contain information regarding a product M/A-COM Technology Solutions has under development. Performance is based on engineering tests. Specifications are typical. Mechanical outline has been fixed. Engineering samples and/or test data may be available. M/A-CC commitment to produce in volume is not guaranteed.

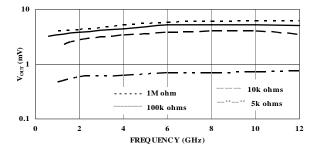
Surface Mount Low Barrier Schottky Diode



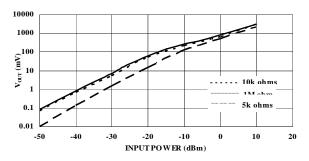
Rev. V8

Typical Performance Curves @ 25°C in Chip Form, Mounted on a Microstrip Fixture

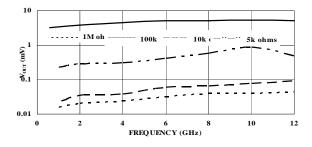
Detector Output Voltage vs. Frequency and Load Resistance at -30 dBm. Diode Forward Biased at $20\mu A$. Untuned Fixture (50 Ω)



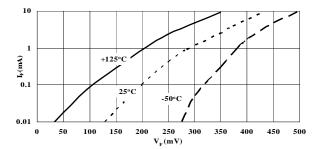
Detector Output Voltage vs Input Power and Load Resistance. Diode Forward Biased at 20µA. Untuned Fixture at 9.375 GHz.



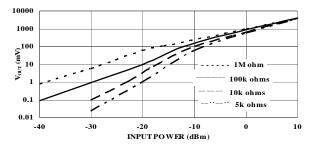
Detector Output Voltage vs Frequency and Load Resistance at -30 dBm. Diode at Zero Bias. Untuned Fixture.



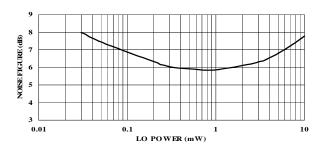
Forward Current vs Forward Voltage and Temperature



Detector Output Voltage vs Input Power and Load Resistance. Diode at Zero Bias. Untuned Fixture at 9.375 GHz (50 Ω)



Tuned Fixture Noise Figure vs Lo Power at 9.375 GHz



ADVANCED: Data Sheets contain information regarding a product M/A-COM Technology Solutions is considering for development. Performance is based on target specifications, simulated results, and/or prototype measurements. Commitment to develop is not guaranteed.

5

PRELIMINARY: Data Sheets contain information regarding a product M/A-COM Technology Solutions has under development. Performance is based on engineering tests. Specifications are typical. Mechanical outline has been fixed. Engineering samples and/or test data may be available. Commitment to produce in volume is not guaranteed. North America Tel: 800.366.2266
 Europe Tel: +353.21.244.6400
 India Tel: +91.80.4155721
 Visit www.macomtech.com for additional data sheets and product information.



Surface Mount Low Barrier Schottky Diode

M/A-COM Products Rev. V8

Typical Scattering Parameters (S11)

MA4E2054A Chip Form, Mounted on a Microstrip Fixture (no DC bias)

Freq.	-30 c	lBm	-3	dBm	0 d	IBm	3 0	dBm
GHz	MAG	PHASE	MAG	PHASE	MAG	PHASE	MAG	PHASE
0.50	0.993	-7.6	0.812	-7.0	0.597	-4.6	0.387	-0.9
1.00	0.994	-15.1	0.843	-14.7	0.632	-13.9	0.411	-11.3
1.50	0.993	-21.4	0.807	-21.7	0.596	-22.3	0.386	-22.4
2.00	0.997	-27.1	0.791	-26.0	0.580	-23.1	0.383	-16.4
2.50	0.994	-33.2	0.795	-31.5	0.579	-27.6	0.378	-18.5
3.00	0.994	-41.3	0.755	-42.7	0.548	-45.2	0.342	-48.6
3.50	0.992	-48.6	0.727	-52.2	0.524	-55.8	0.318	-60.8
4.00	0.997	-56.5	0.713	-58.9	0.502	-59.5	0.296	-56.3
4.50	0.987	-66.4	0.696	-67.1	0.464	-67.7	0.235	-62.6
5.00	0.971	-74.7	0.634	-79.8	0.386	-86.2	0.167	-94.9
5.50	0.965	-83.1	0.614	-88.6	0.354	-91.4	0.131	-98.7
6.00	0.980	-96.0	0.547	-103.5	0.292	-107.0	0.072	-117.2
6.50	0.974	-110.3	0.514	-120.1	0.248	-129.5	0.041	163.9
7.00	0.941	-123.7	0.450	-137.4	0.235	-150.8	0.070	145.2
7.50	0.957	-138.9	0.430	-158.1	0.247	178.0	0.152	120.6
8.00	0.969	-155.6	0.404	-178.8	0.260	150.1	0.218	102.5
8.50	0.933	-171.5	0.405	162.2	0.294	129.9	0.278	92.0
9.00	0.932	170.9	0.391	143.1	0.310	110.8	0.344	84.4
9.50	0.943	152.8	0.410	128.2	0.318	97.9	0.343	68.7
10.00	0.931	132.2	0.504	108.9	0.394	83.3	0.399	56.9

ADVANCED: Data Sheets contain information regarding a product M/A-COM Technology Solutions is considering for development. Performance is based on target specifications, simulated results, and/or prototype measurements. Commitment to develop is not guaranteed. **PRELIMINARY**: Data Sheets contain information regarding a product M/A-COM Technology Solutions has under development. Performance is based on engineering tests. Specifications are

Solutions has under development. Performance is based on engineering tests. Specifications are typical. Mechanical outline has been fixed. Engineering samples and/or test data may be available. M/A-COM Commitment to produce in volume is not guaranteed. chances the same set of the same

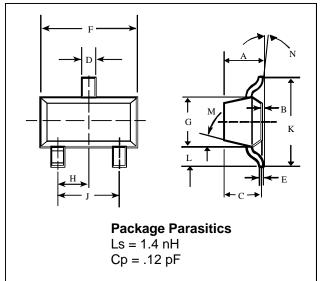
Surface Mount Low Barrier Schottky Diode



M/A-COM Products Rev. V8

Case Styles

SOT-23



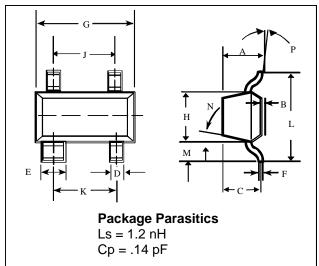
SOT-23 (Case Style 287)

	INC	HES	MILLIM	ETERS
DIM.	MIN.	MAX.	MIN.	MAX.
Α	-	0.048	-	1.22
В	-	0.008	-	0.20
С	-	0.040	-	1.00
D	0.013	0.020	0.35	0.50
E	0.003	0.006	0.08	0.15
F	0.110	0.119	2.80	3.00
G	0.047	0.056	1.20	1.40
Н	0.037	typical	0.95 typical	
J	0.075	typical	1.90 t	ypical
K	-	0.103	-	2.60
L	-	0.024	-	0.60
DIM.	GRADIENT			
М	10° max. ⁶			
Ν	2°30°			

6. Applicable on all sides

SOT-143

7



SOT-143 (Case Style 1068)

•	•	•	
INCHES		MILLIM	ETERS
MIN.	MAX.	MIN.	MAX.
-	0.044	-	1.10
-	0.044	-	1.10
-	0.040	-	1.00
0.030	0.035	0.75	0.90
0.013	0.020	0.35	0.50
0.003	0.006	0.08	0.15
0.110	0.119	2.80	3.00
0.047	0.056	1.20	1.40
0.075	typical	1.90 typical	
0.075	typical	1.90 t	ypical
-	0.103	-	2.6
-	0.024	-	0.6
GRADIENT			
10° max. ¹			
2°	. 30°		
	MIN 0.030 0.013 0.003 0.110 0.047 0.075 0.075 GRAE 10° n	MIN. MAX. - 0.044 - 0.040 - 0.040 0.030 0.035 0.013 0.020 0.003 0.006 0.110 0.119 0.047 0.056 0.075 typical - - 0.103 - 0.103 - 0.024 GRADIENT	MIN. MAX. MIN. - 0.044 - - 0.044 - - 0.044 - - 0.040 - 0.030 0.035 0.75 0.013 0.020 0.35 0.003 0.006 0.08 0.110 0.119 2.80 0.047 0.056 1.20 0.075 typical 1.90 t 0.075 typical 1.90 t - 0.103 - - 0.103 - 0.024 - - GRADIENT 10° max. ¹ 1

7. Applicable on all sides

ADVANCED: Data Sheets contain information regarding a product M/A-COM Technology Solutions is considering for development. Performance is based on target specifications, simulated results, and/or prototype measurements. Commitment to develop is not guaranteed. PRELIMINARY: Data Sheets contain information regarding a product M/A-COM Technology

PRELIMINARY: Data Sheets contain information regarding a product M/A-COM Technology Solutions has under development. Performance is based on engineering tests. Specifications are typical. Mechanical outline has been fixed. Engineering samples and/or test data may be available. Commitment to produce in volume is not guaranteed. North America Tel: 800.366.2266
 Europe Tel: +353.21.244.6400
 India Tel: +91.80.4155721
 China Tel: +86.21.2407.1588
 Visit www.macomtech.com for additional data sheets and product information.

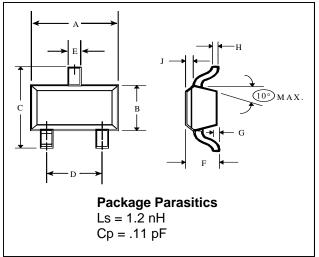
Surface Mount Low Barrier Schottky Diode



M/A-COM Products Rev. V8

Case Styles (Cont'd)

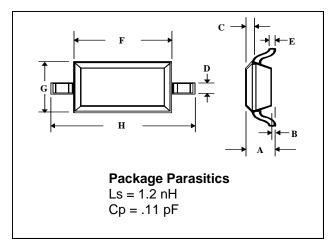
SOT-323



SOT-323 (Case Style 1146)

INC	HES	MILLIM	ETERS				
MIN.	MAX.	MIN.	MAX.				
0.063	0.087	1.6	2.2				
0.045	0.053	1.15	1.35				
0.079	0.087	2.0	2.2				
0.047	0.055	1.2	1.4				
0.008	0.016	0.2	0.4				
0.031	0.039	0.8	1.0				
-	0.004	-	0.1				
0.003	0.006	0.08	0.15				
0.004	0.010	0.1	0.25				
	MIN. 0.063 0.045 0.079 0.047 0.008 0.031 - 0.003	INCHES MIN. MAX. 0.063 0.087 0.045 0.053 0.079 0.087 0.047 0.055 0.008 0.016 0.031 0.039 - 0.004 0.003 0.006	INCHES MILLIM MIN. MAX. MIN. 0.063 0.087 1.6 0.045 0.053 1.15 0.079 0.087 2.0 0.047 0.055 1.2 0.008 0.016 0.2 0.031 0.039 0.8 - 0.004 - 0.003 0.006 0.08				

SOD-323



SOD-323 (Case Style 1141)

	INC	HES	MILLIM	ETERS
DIM.	MIN. MAX.		MIN.	MAX.
Α	-	0.043	-	1.1
В	-	0.004	-	0.1
С	-	0.008	-	0.2
D	0.010	0.016	0.25	0.4
E	0.003	0.006	0.08	0.15
F	0.063	0.075	1.6	1.9
G	0.045	0.057	1.15	1.45
Н	0.091	0.106	2.3	2.7

ADVANCED: Data Sheets contain information regarding a product M/A-COM Technology Solutions is considering for development. Performance is based on target specifications, simulated results, and/or prototype measurements. Commitment to develop is not guaranteed. PRELIMINARY: Data Sheets contain information regarding a product M/A-COM Technology

PRELIMINARY: Data Sheets contain information regarding a product M/A-COM Technology Solutions has under development. Performance is based on engineering tests. Specifications are typical. Mechanical outline has been fixed. Engineering samples and/or test data may be available. Commitment to produce in volume is not guaranteed. North America Tel: 800.366.2266
 Europe Tel: +353.21.244.6400
 India Tel: +91.80.4155721
 Visit www.macomtech.com for additional data sheets and product information.

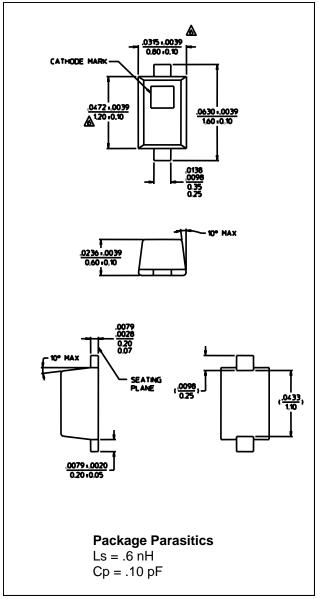
Surface Mount Low Barrier Schottky Diode



M/A-COM Products Rev. V8

Case Styles (Cont'd)

ODS-1279



ADVANCED: Data Sheets contain information regarding a product M/A-COM Technology Solutions is considering for development. Performance is based on target specifications, simulated results, and/or prototype measurements. Commitment to develop is not guaranteed. **PRELIMINARY:** Data Sheets contain information regarding a product M/A-COM Technology Solutions has under development. Performance is based on engineering tests. Specifications are typical. Mechanical outline has been fixed. Engineering samples and/or test data may be available. Commitment to produce in volume is not guaranteed.

• North America Tel: 800.366.2266 • Europe Tel: +353.21.244.6400 • India Tel: +91.80.4155721 • China Tel: +86.21.2407.1588 Visit www.macomtech.com for additional data sheets and product information.